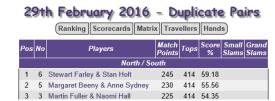
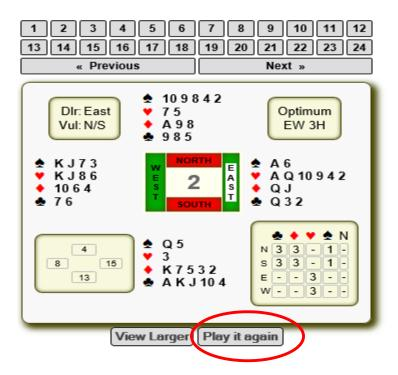
1) Replay Hands Interactively

1) Select your name from any weekly results table.



2) Select "play it again" from the contracts table.



3) Select "BS online" from the options shown

Play it Again!!



You can view this hand and play it again in your favourite "Play it Again!!" software. There are a number of software packages available to do this. **Please see the Guide for further details**.

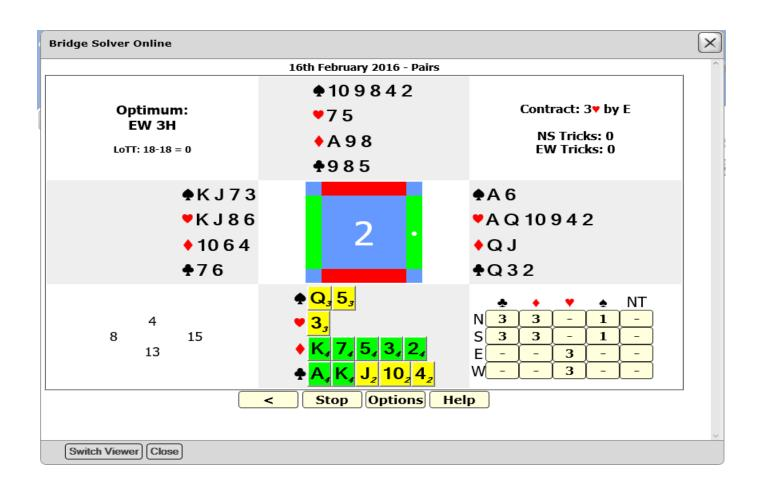
Simply, click the appropriate button and follow the instructions.

- [PC] Create a file to open directly in the "Play it Again!" software installed on your PC. You will need to click, usually, [Open] and then the software will display.
- [BS Online] Use Bridge Solver Online to analyse winning lines of play interactively on any PC, Mac, smartphone, or tablet. This opens immediately in this Window.

Bridgewebs will remember the Viewer after the first time, click [Switch Viewer] to return here and use a different viewer.



A table similar to the one below will appear. Click on a contract say 3H by E. If South leads any of the cards highlighted in Green NS will make 4 tricks in total. Any card highlighted in Yellow will make 2 or 3. Click on a south card and the number of tricks for each card that can be made by West is now shown in the same way and so forth........



The "Help" option provides more information

2) Player Performance Graph

Your weekly average is now also plotted on a graph. You can get yours from **Personal Analysis** within the **Results by Week** option. The Blue line is your weekly average and the Red line is your moving average. You can include more than one partner.

